## Question regarding reinstatement of List D in Planning

Subsequent to the publication of the agenda for Parish Partnership Panel of 21

November 2024, a question had been received from Hadlow Parish Council in respect of the reinstatement of List Ds for planning applications, and a response had been provided by the Head of Planning (James Bailey), as follows:

## Response:

"Following requests from some Parish Council about the re-instatement of List D, unfortunately with our current software this is not possible, however you can use the TMBC planning portal to search for determined and registered applications which can be exported into an excel spreadsheet by following the attached instructions."

#### **Searching for Determined & Registered Applications**

From the Home Page select Planning

Select View applications and submit comments

From there select View Applications And Submit Comments

# View and comment on applications

To view applications, search by using the application numbers, for example 23/01474 and remove the code, for example FLMAJ. If you have any queries email us at planning.applications@tmbc.gov.uk

Comments that contain personal, racist, defamatory or derogatory material will not be taken into consideration or published. This also applies to photos that include images of people or any personal details. We also do not accept video recordings.

If you are concerned about information displayed on the website which contains any of the above material, please contact us immediately by emailing **planning.applications@tmbc.gov.uk** or by calling the Council on 01732 844522. A review of the information will be undertaken to determine whether it should remain as published material.

VIEW APPLICATIONS AND SUBMIT COMMENTS

## Interactive maps

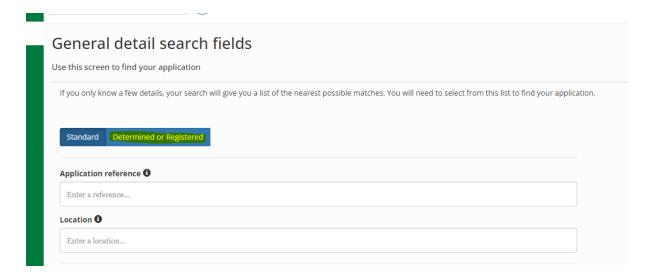
Two interactive maps are available to view and search live and decided applications:

VIEW LIVE APPLICATIONS

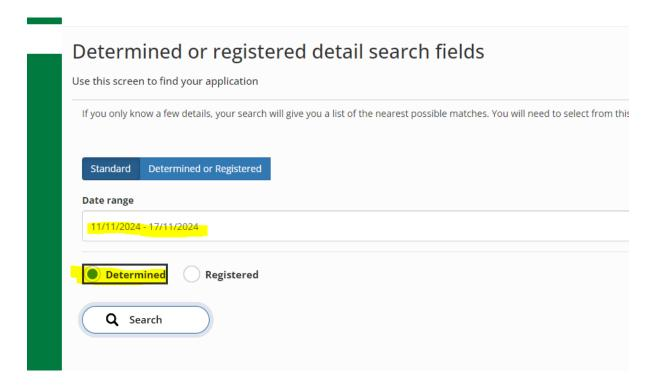
## Click on Go to search applications (advanced)

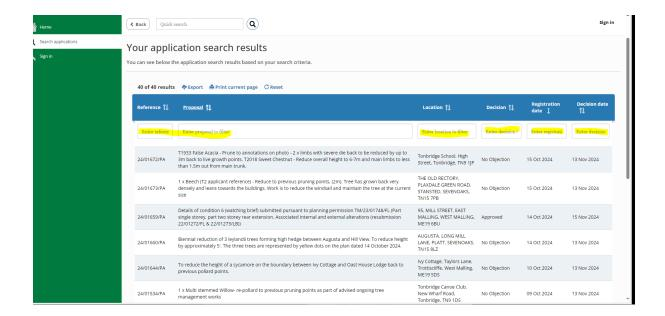


Then click on **Determined or Registered** 



This will now allow you to select the date range you require, for example 11/11/24 – 17/11/24 and from here you can also choose to select **Determined** applications or applications **Registered** within the time frame.





When the results are shown you can use the Filters at the top to select the criteria you are interested in. For example if you only wanted to see applications within West Malling – enter West Malling, this can also be applied to the dates or decision type.

